

Board Outcome Goal Progress Monitoring Report

Board Outcome Goal Being Monitored: Goal 1: Increase the percent of 3rd grade students that score meets grade level or above on STAAR Reading from 43% to 65% by August 2025.

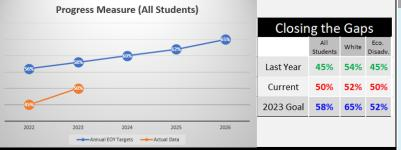
[Baseline 2019: 43% | 2021: 45% (59%) | 2022: 59% (53%) | 2023: 61% | 2024: 63% | 2025: 65%)

Overall Evaluation Slightly Off Track

Progress Measure

GPM 1.3: The percent of all second grade students that score on grade level as measured by Map in reading will increase from 56% (EOY 2022) to 65% by Aug 2026. (Baseline 2022: 56% | 2023: 58% | 2024: 60% | 2025: 62% | 2026: 65%)

Progress
Monitoring
Report
Goal #1.3
(2nd-Rdg)



Campus Updates/Evaluation

BOY (Beginning of Year) MAP (Measures of Academic Progress) reading second grade data for all students, white, and ecocomic disadvantaged student groups is slightly off track for beginning of the year.

Campus Evaluation
Slightly Off Track

Plans Moving Forward

Grade 2 - MTSS w/ Mrs. Blackstone & Mrs. Hooks, small group PD w/ Patsy Ramirez from Region 7, DMAC data discussions with Mrs. Wimmer after assessments, continued vertical alignment meetings to ensure aligned reading strategies, Constructive Response (for STAAR) PD with Region 7, Progress Learning (an individualized computer program that connects with MAP and targets skills)



Board Outcome Goal Progress Monitoring Report

Board Outcome Goal Being Monitored: Goal 2: Increase the percent of 3rd grade students that score meets grade level or above on STAAR Math from 49% to 65% by August 2025.

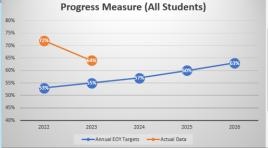
(Baseline 2019: 49% | 2021: 51% (61%) | 2022: 59% (40%) | 2023: 61% | 2024: 63% | 2025: 65%)

Overall Evaluation On Track

Progress Measure

GPM 2.1: The percent of all kindergarten students that score on grade level as measured by Map in math will increase from 53% (EOY 2022) to 63% by Aug 2026. (Baseline 2022: 53% | 2023: 55% | 2024: 57% | 2025: 60% | 2026: 63%)

Progress
Monitoring
Report
Goal #2.1
(K-Math)



Closing the Gaps				
	All Students	White	Eco. Disadv.	
Last Year	72 %	82%	66%	
Current	64%	65 %	60%	
2023 Goal	55%	58 %	46%	

Campus Updates/Evaluation

BOY (Beginning of Year) MAP (Measures of Academic Progress) math kindergarten data for all students, white, and ecocomic disadvantaged student groups is on track for beginning of the year.

Campus Evaluation
On Track

Plans Moving Forward

Kindergarten - MTSS Intervention with Mrs. Denman , Educational Software for Guiding Instruction (ESGI) progress monitoring each six weeks, small groups for classroom intervention and enrichment

Board Outcome Goal Progress Monitoring Report

Board Outcome Goal Being Monitored: Goal 2: Increase the percent of 3rd grade students that score meets grade level or above on STAAR Math from 49% to 65% by August 2025.

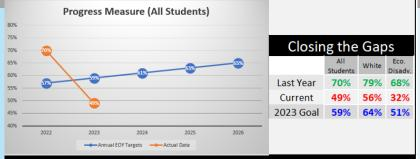
(Baseline 2019: 49% | 2021: 51% (61%) | 2022: 59% (40%) | 2023: 61% | 2024: 63% | 2025: 65%)

Overall Evaluation Slightly Off Track

Progress Measure

GPM 2.2: The percent of all first grade students that score on grade level as measured by Map in math will increase from 57% (EOY 2022) to 65% by Aug 2026. (Baseline 2022: 57% | 2023: 59% | 2024: 61% | 2025: 63% | 2026: 65%)

Progress
Monitoring
Report
Goal #2.2
(1st-Math)



Campus Updates/Evaluation

BOY (Beginning of Year) MAP (Measures of Academic Progress) math first grade data for all students, white, and ecocomic disadvantaged student groups is slightly off track for beginning of the year.

Campus Evaluation Slightly Off Track

Plans Moving Forward

Grade 1 - MTSS Intervention, DMAC data discussions with Mrs. Wimmer after assessments, small groups for classroom intervention



Board Outcome Goal Progress Monitoring Report

Board Outcome Goal Being Monitored: Goal 2: Increase the percent of 3rd grade students that score meets grade level or above on STAAR Math from 49% to 65% by August 2025.

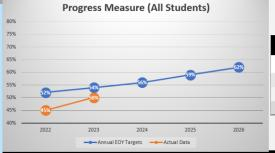
(Baseline 2019: 49% | 2021: 51% (61%) | 2022: 59% (40%) | 2023: 61% | 2024: 63% | 2025: 65%)

Overall Evaluation On Track

Progress Measure

GPM 2.3: The percent of all second grade students that score on grade level as measured by Map in math will increase from 52% (EOY 2022) to 62% by Aug 2026. (Baseline 2022: 52% | 2023: 54% | 2024: 56% | 2025: 59% | 2026: 62%)

Progress
Monitoring
Report
Goal #2.3
(2nd-Math)



Closing the Gaps				
All Students	White	Eco. Disadv.		
45%	52 %	40%		
50%	55%	45%		
54%	58%	51 %		
	All Students 45% 50%	All White Students 45% 52% 50% 55%		

Campus Updates/Evaluation

BOY (Beginning of Year) MAP (Measures of Academic Progress) math second grade data for all students, white, and ecocomic disadvantaged student groups is on track for beginning of the year.

Campus Evaluation On Track

Plans Moving Forward

Grade 2 - MTSS Intervention, DMAC data discussions with Mrs. Wimmer after assessments, Progress Learning Liftoff Intervention (technology program)